You
don't
need to
pay a lot of
money for
high quality.


New Generation Sliding Glass






Main differences of our Sliding Glass Systems

Content List









2 type designed rail models

Perfect Sliding System

Elegant Lock System

More Open View



Main differences of our Sliding Glass Systems

Content List









Special solutions against water leakage and evacuation.

Easy installation method

Documentatiin Library Customer Support



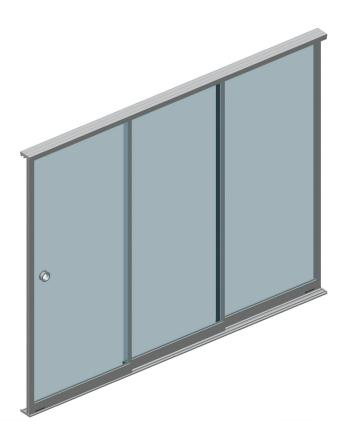
Other companies offer you little variety of products.

Explain

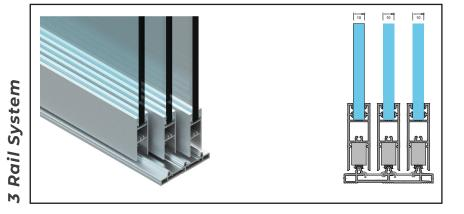
If you want to buy sliding glass from other companies, they will offer you fewer types of system design.

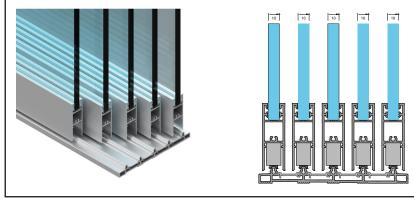
Multiple choice

From our companies catalog, you can choose one of the glass configuration.









5 Rail System



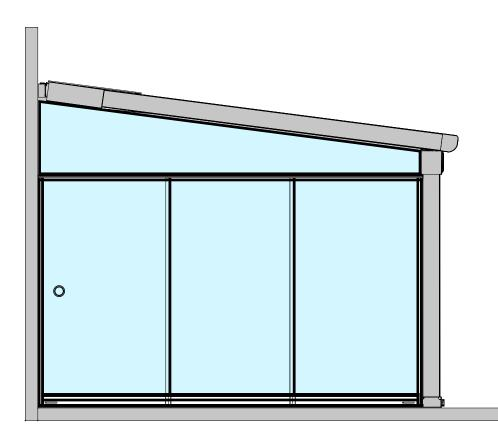
Useless rail design

Explain

In projects with large glass panels, ease of movement is an important detail.

Rail Design

Specially designed rails provide ease of movement to the glass panels in the opening and closing directions.







Specially Designed Rail Profile

Advantage?

Quickly opening and closing, easy movement that does not require much power.



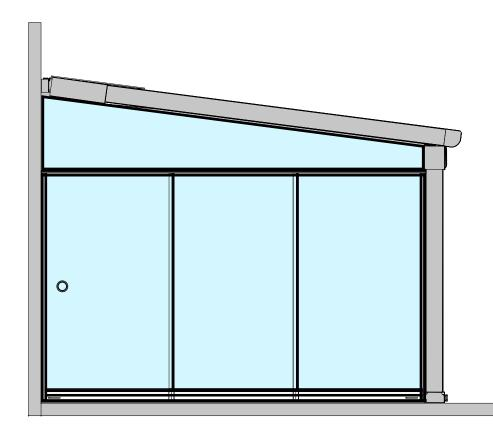
Secure Lock System

Explain

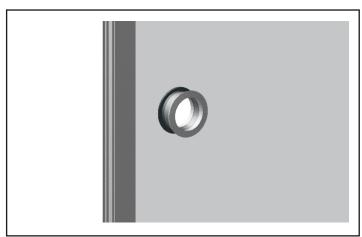
With two types of high-quality lock systems now is safer than ever.

Elegant Designed Door Handle & Locking System

Even minimal designed door handle do not close your view, We added bottom locking system to the Pier Sliding Glass.



Minimal Door Handle



Bottom Lock



Advantage?

You can apply one of the lock systems on which side you want.

Very thick profiles ?!

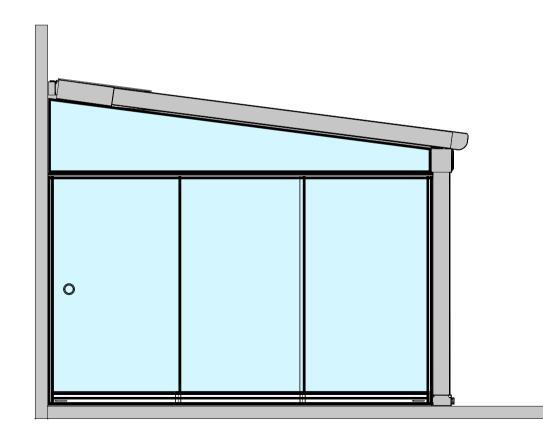
Explain

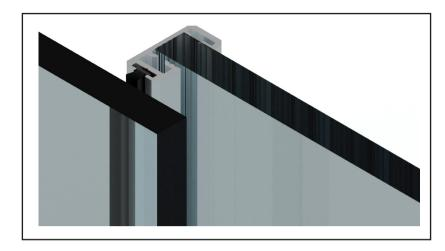
In alternative systems using thick frame profiles glass, for the each glass and it can block the view.



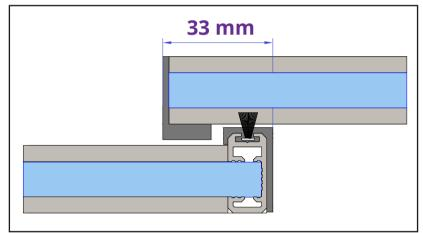
More Open View

With the 33mm middle glass connection points Pier provides more open view.





Connection Points

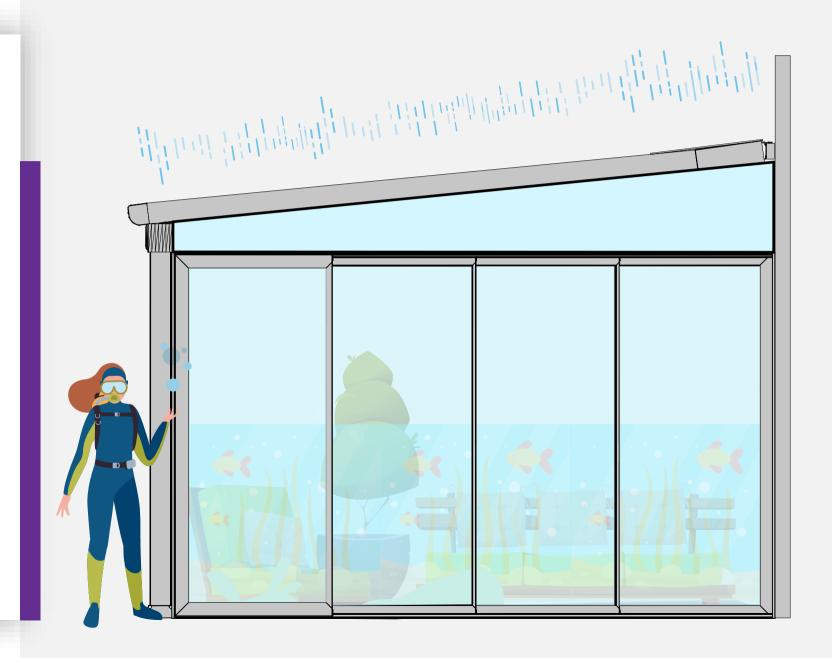


Advantage?

Non Visible thin connection points.

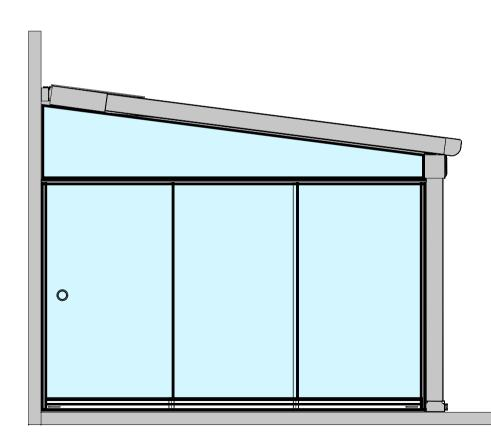
Winter Garden or aquarium?

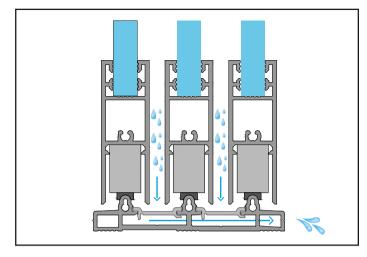
Water Draining...



Draining System

With the special water drainage design on the rails, no water accumulates in the interior. The water in the system drains outward.





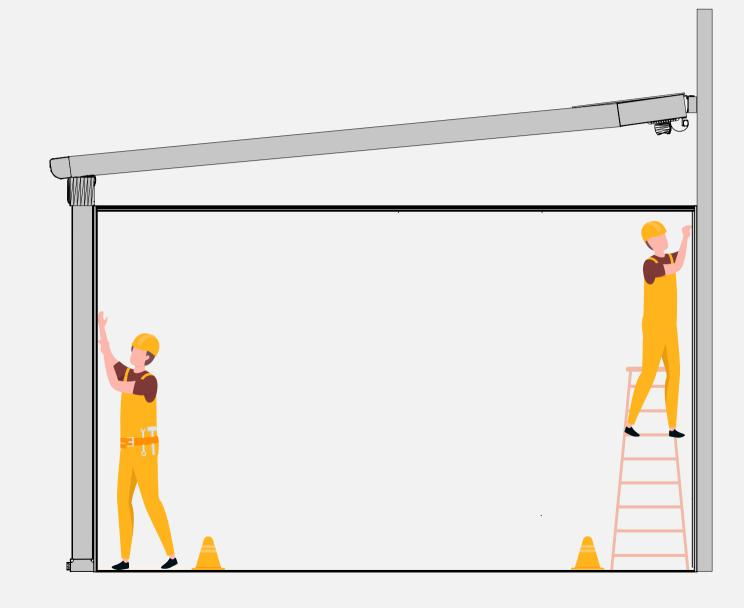


Draining System in the Rails

Advantage?

A perfect solution against heavy rain.

Did you know that Pergola can only be installed in 5 steps.



For 4x2 m example product, total installation time approxmately 2 hours.



There are always will be broken promises.

Ask for the documents...



Welcome to the SUNSET library

For every SUNSET PERGOLA product, we can present, presentation catalogs, qualification certificates (for each part & general system), technical datasheet, static reports, and installation guides. Day by day we improve our documental database. Sunset is one of the biggest companies, their professional team behind our documental development.

Catalogs



Certficates




Technical Datasheet



Static Reports




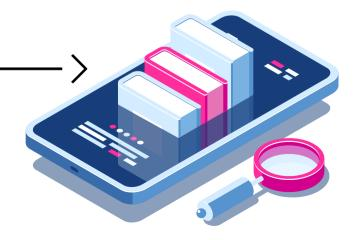
Installation Guides




We offer digital versions of our documents.







Sometimes after purchase you can't find anyone...






For every SUNSET PERGOLA product insttallation process we are giving full of our support with technicians videocall & installation documents.

We Are Happy Famliy

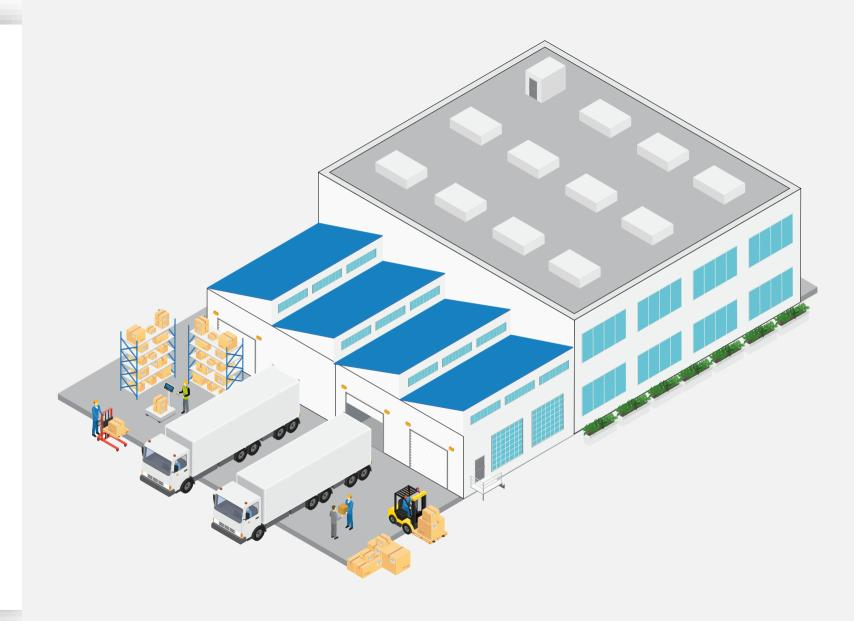
+5000 succesfully projects we are big family with our happy customer portfolio.

Hope you join our family as soon as possible.

support@sunsetpergola.com.tr sales@sunsetpergola.com.tr



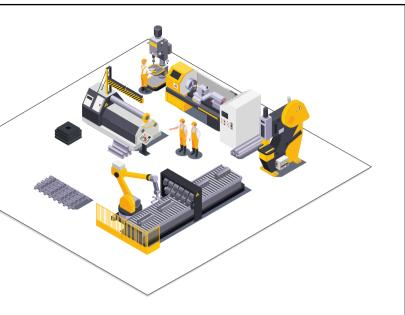
You can always visit our high quality production area.



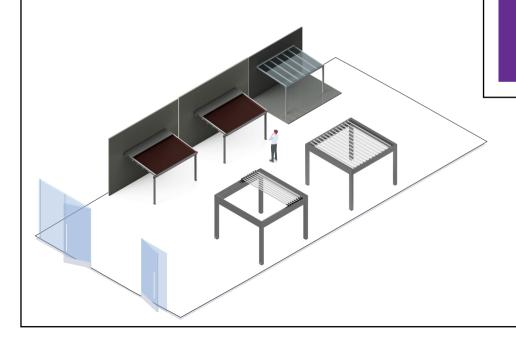


Expert Team of Architects and Engineers

Production area with modern equipment and expert production team.



Our Factory Main Departments



Product Showroom



Certificated Paint Laboratory





